INDUSTRIAL VALVES

PRESSURE REDUCING

Pressure Reducing ressure-Matic

Elkhart's Pressure-Matic is a true pressure reducing valve, operated automatically by inner hydraulic controls. No diaphragms, springs or outside controls are involved with the unit, the action being completely dependent upon conditions at the nozzle or sprinkler system.

Elkhart Brass offers 18 different valve pressure types/ranges for building systems. Inlet pressure up to 400 psi (27.58 bar) is controlled under all flow and no-flow conditions. The UR valve series may be used as a standard shut-off. The valves are completely tamperproof. They fit all existing cabinets where 1½" or 2½" valves are currently in use. Pressure-Matic valves can be used for/in:

- Floor Control Valve
- Standpipe System
- Automatic Sprinkler Systems

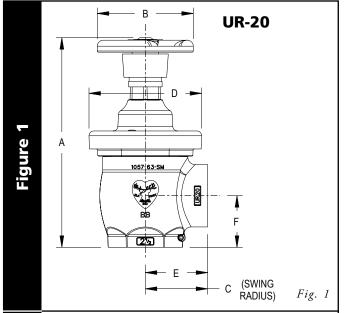
 UL Listed as a check valve for use in dual riser systems

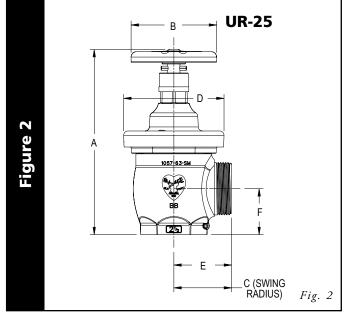


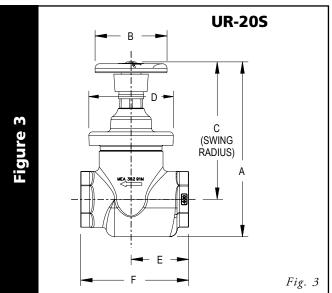
PRESSURE REDUCING

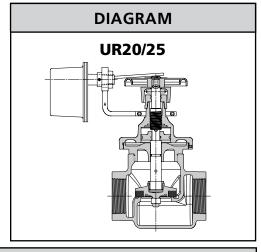
INLET:	SIZES	OUTLET SIZES			TYPE		CERT.	DIMENSIONS (Inches)							BRASS FINISH			(Lbs.)			
Female (NPT)		Female (NPT)		Male (NHT)					А								hed*	me*	ght (L		RE
1½"	21/2"	1½″	2 ½″	1½″	2½″	Ang	Str	UL Listed	Min	Max	В	С	D	E	F	Cast	Polisł	Chrome	Weight	MODEL	FIGURE
•		•				•		•	7¾	81/4	4	21/2	31/2	2¾16	17/8	S	0	0	7 ½	UR-20-1.5	1
•				٠		•		•	7¾	81/4	4	27/16	31/2	2¾16	17/8	S	0	0	7 ½	UR-25-1.5	2
	•		•			•		•	11	11∜8	5	21/8	57/8	31/4	213/16	S	0	0	181/2	UR-20-2.5	1
	•				•	•		•	10%16	11⅓8	5	21/8	57/8	33/8	213/16	S	0	0	181/2	UR-25-2.5	2
	•		•				•	•	12¾16	1213/16	5	10 to 10½	57/8	4	71/2	S	0	0	261/2	UR-20S-2.5	3

KEY s = standard o = option *Partial polished









ADDITIONAL INFORMATION

Customer must fill out valve data sheet on page G-8, factory setting required.
Calculator for determining valve pressure range is available from Elkhart Brass. Please inquire with our sales staff or see our website.

THREADS

Valve inlet information is NPT unless otherwise specified. See index T-13 for alternative outlet thread options.