

SCORPION® EXM

Efficient, high-flow, electric remote controlled water monitor (water cannon) for fire apparatus, ARFF, industrial pumper, and de-icing vehicles.

The Scorpion EXM is a large flow capacity addition to the EXM product family. Developed as the successor to the radio frequency (RF) control series, the EXM operating system is a "plug and play" digital communication and control architecture that simplifies installation while greatly expanding builder and user selectable options.

In addition to the EXM functionality, the Scorpion has been further updated to employ a new ultra high efficient waterway and axially aligned thrust bearings for a 22% increase in flow efficiency, vs. the traditional Scorpion, and 10 times greater durability.



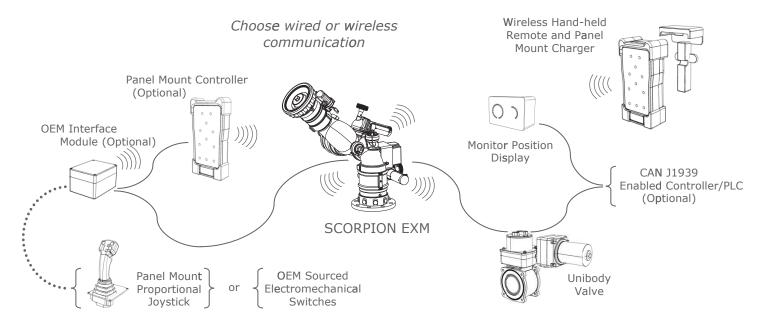
SCORPION® EXM Monitor

Mechanical Features:

- Sealed to NEMA 4
- 2500 GPM flow (9463 LPM)
- Achievable -80° & +120° vertical travel
- Axially aligned thrust bearings
- Absolute position sensors
- Manual travel override
- Fully potted electronics
- Teflon impregnated, hard anodized aluminum alloy waterway
- Extreme torque motors
- High efficiency sealed planetary gearboxes

Control Features:

- Universal input voltage 11-27VDC
- Wired or wireless communication
- CAN bus J1939 compatible
- Single speed, two speed, or fully proportional speed control
- Programmable 3D Travel Limits, Keep-Out Zones, Travel Speeds, Stow Position, and Oscillation
- Integration water valve control
- Position display

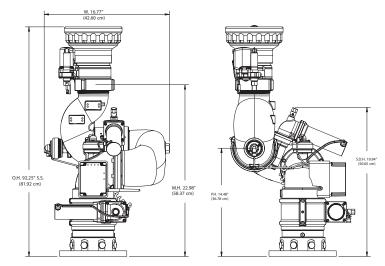




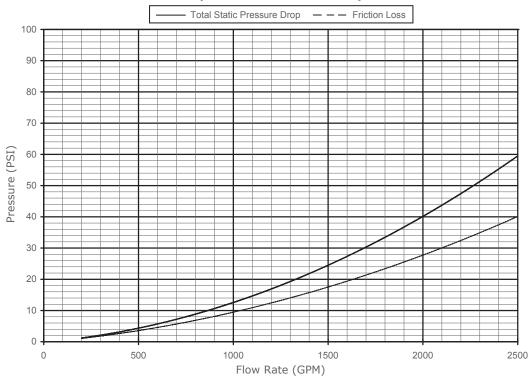
SCORPION® EXM Monitor

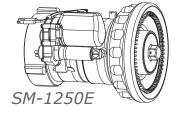
SPECIFICATIONS			
Model	7400		
Max Flow	2500 GPM (9463 LPM)		
Max Pressure	500 PSI (34.5 BAR)		
Inlet	4"-150# F, DN100		
Outlet	3.5" Male NHT & BSPP		
Travel	V: -45° to +90°		
	H: L175° to R175°		
Control	CAN bus J1939		
Communication	2.4 Ghz digital radio		
	frequency (unlicensed)		
Swing Radius	7.5" (180°), 12.5" (360°)		
Stow Height	20"		
Weight	52 Lbs.		

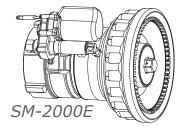
DERS BIFG



7400 Scorpion EXM Static Pressure Drop (4.0" Inlet and 3.5" Outlet)







X-Stream Series Master Stream Nozzles

The SM1250E and SM2000E are two electrically actuated master stream nozzles for use with the Scorpion EXM monitor. The X-Stream series nozzles automatically adjust to maintain an effective stream and maximum reach at variable or reduced flows. Electric actuators are completely sealed and allow precise pattern control from straight stream to wide fog.

SPECIFICATIONS			
Model	Inlet	Pressure PSI(BAR)	Flow Range - GPM(LPM)
SM1250E	2 5"	75 (5.17)	300-1250 (1136-4732)
SM2000E	3.5"	80 (5.51)	500-2000 (1893-7571)